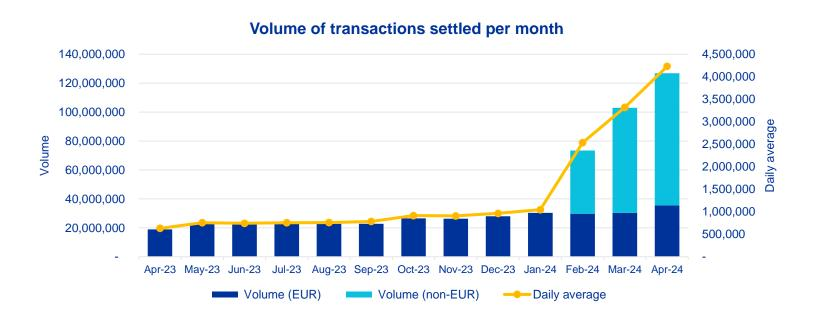


Update on TIPS Operations

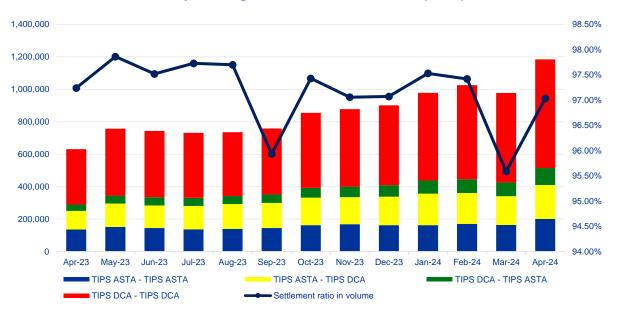


TIPS traffic evolution



TIPS traffic evolution

Daily average transactions volume (EUR)



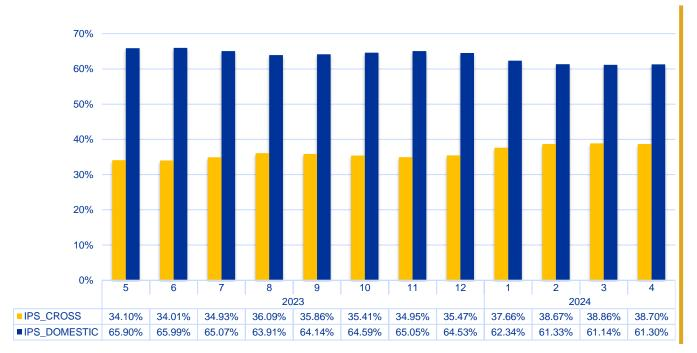
April 2024 - only DCA holders

TOP 3 MARKETS

Italy (20%), Germany (20%) and Slovakia (17%)

^{*}Recalls (settled) are excluded from the calculation of this statistic.

Cross-border and domestic traffic in TIPS

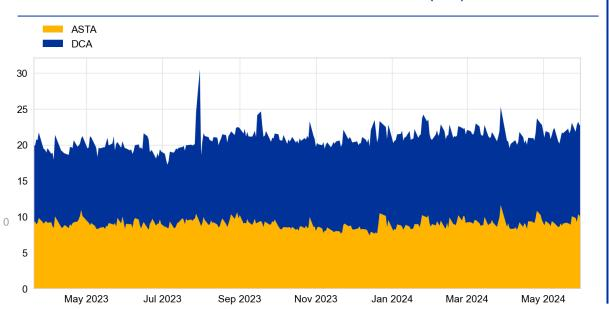


 The share of cross-border traffic is at around 39% in April 2024 and statistics are calculated in line with the EPC methodology

^{*}Statistics are determined based on the BIC of the Originator and Beneficiary PSP, in line with the EPC methodology

Overnight liquidity in TIPS

Balance on the TIPS transit account at EOD (€ bn)



The average liquidity left overnight in TIPS quite stable at around €22 bn.

 The majority of the funds stay on TIPS DCAs (for 58%) and the rest on ASTAs (for 42%).

Questions



Thank you for your attention!



TIPS@ecb.europa.eu

www.ecb.europa.eu/paym



ECB: market infrastructure and payments

