



TARGET Instant Payment Settlement

TIPS

Connectivity Guide

1.0

Author Version Date 4CB

1.0 08/12/2017

BANCA D'ITALIA BANCO DE ESPAÑA Eurosistema DEUTSCHE BUNDESBANK

BANQUE DE FRANCE BUROSYSTÈME

TARGET Instant Payment Settlement Connectivity Guide

target instant Services TIPS

1. SCOPE
2. TIPS CONNECTIVITY OVERVIEW
2.1. GLOBAL PICTURE
2.2. CONNECTIVITY
2.3. THE COMMUNICATION MODES
2.3.1. A2A Instant messaging5
2.3.2. A2A File store and forward6
2.3.3. U2A channel6
3. USER REGISTRATION AND COMPLIANCE CHECK PROCESSES . 7
3.1. NSP SPONSORING AND COMPLIANCE CHECK7
3.1.1. NSP sponsored by a TIPS Participant8
3.1.2. NSP sponsored by a Central Bank
3.1.3. NSP change process11
3.2. USER REGISTRATION PROCESS 14
3.2.1. TIPS Reference Data setup14
3.2.2. CGU subscription17
3.2.3. Request for Digital Certificates to the NSP PKI
4. NSP DOCUMENTATION
5. TROUBLESHOOTING AND SUPPORT
6. APPENDIX
6.1. REFERENCES
6.2. NAMING CONVENTIONS AND ACRONYMS
6.3. INDEX OF FIGURES24



target instant

1. Scope

The aim of the Connectivity Guide is to provide the TIPS actorActors with the relevant guidelines for establishing a technical connection to TIPS. Basically this document describes the process to registrer to TIPS and to select a Network Service Provider (NSP):

- NSP Sponsoring and Compliance check
- User Registration
- NSP Sponsoring and Compliance check

This document is organized as follows:

Section 2 describes the connectivity model used by TIPS.

Section 3 describes the User Registration and Compliance Check processes and the User Registration, providing a step-by-step guide to allow the connection to TIPS.

Finally sections 4 and 5 describe additional NSP duties.

2. TIPS connectivity overview

2.1. Global picture

The TIPS Actors (Central Banks and, TIPS <u>pP</u>articipants <u>--</u> the latter also on behalf of their <u>TIPS</u> Reachable Parties and <u>/or</u> <u>TIPS</u> Instructing Parties <u>--</u>) can choose their preferred Network Service Provider (NSP), provided that the selected NSP fulfils the TIPS Connectivity Requirements and has passed the Compliance Check done by the TIPS Operator.

<u>Contractual relationship</u> The TIPS Actor and an NSP can <u>be</u>establish<u>ed</u> a contractual relationship only after the successful completion of the compliance check phase.

The NSP shall provide the following services:

- Network connectivity;
- Messaging services in U2A and A2A mode;
- Security services: PKI and <u>Celosed gG</u>roup of <u>uU</u>ser (CGU) management;
- Operational services: Support and incident management.

2.2. Connectivity

TIPS supports the connectivity of TIPS Participants as follows:

- Single messages may be sent in Application-to-Application mode (A2A) as well as through online screens in User-to-Application mode (U2A).
- For the A2A communication mode, TIPS communicates with the participants using only "stateless" messages in ISO 20022 format and it does not support "store-and-forward"

BANCA D'ITALIA BANCODE ESPAÑA LUROSISTIMA BANQUE DE FRANCE ENDITION

TARGET Instant Payment Settlement Connectivity Guide

target instant

services. In all other cases, i.e. when the usage of ISO 20022 standard is not required or not possible for technical reasons (e.g. performance constraints) raw data files may be used for both inbound and outbound communication. For file transfers (reports) the "store and forward" mode is used.

• The participants must always subscribe to both U2A and A2A services⁺.

An open connectivity model was selected where any provider matching a set of requirements could connect offer connectivity services to the TIPS platformfor TIPS. This model is called "Tower of Babel" and it foresees that a <u>multiple</u>multitude of providers could participateapply. The ideal participantcandidates to the open connectivity model are the major NSP carriers in the European telecommunications market. The Tower of Babel connectivity model presents the maximum possible flexibility, since the TIPS participants can choose any provider on the carrier market respecting the connectivity requirements.

Assuming all major NSPs are allowed to access the platform tThe following picture summarizes this network connectivity model:

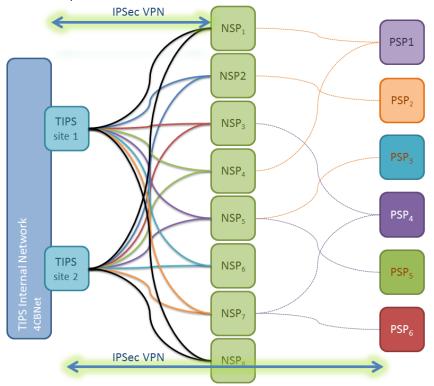


FIGURE 1 - TOWER OF BABEL CONNECTIVITY MODEL

¹ For the reference data management the Central Banks can subscribe to the U2A service only.

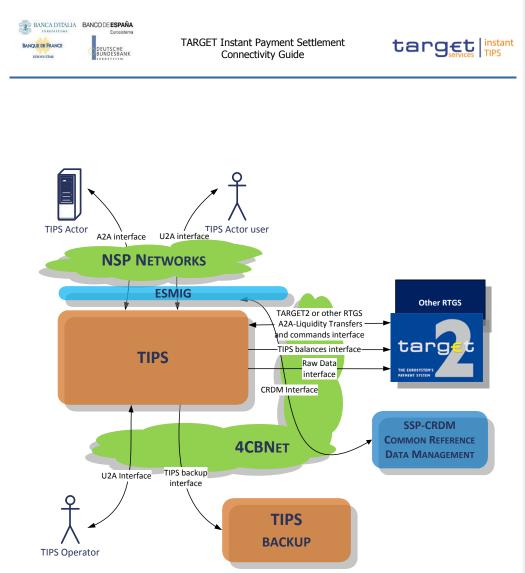


FIGURE 2 - TIPS OVERALL DIAGRAM AND TYPES OF NETWORKS

2.3. The communication modes

TIPS Actor applications and end usersUsers can communicate with TIPS in two different modes: Application to Application (A2A) or User to Application (U2A).

2.3.1. A2A Instant messaging

For the A2A instant messaging mode, the TIPS Platform communicates with its participants only using "stateless" messages and it does not support "store-and-forward" services. This implies that if the receiver is unavailable no retry mechanism is in place.

Any communication is in "push" mode<u>.</u>, both from the TIPS application to the TIPS actor and from the TIPS actor to the TIPS application.

BANCA D'ITALIA BANCODE ESPAÑA Lucostaria Encue de France Excontribue

TARGET Instant Payment Settlement Connectivity Guide

target instant

The exchange of data between the <u>TIPS</u> Actors and the NSP is compliant with a protocol defined by the relevant NSP. The NSP offers connectivity services and manages the bi-directional data exchange with TIPS Platform.

The NSP provides several functionalities: Technical Sender Authentication, CGU, non-repudiation, encryption, NSP protocol transformation into and from the TIPS -protocol.

2.3.2. A2A File store and forward

The file transfer in store and forward mode enables a sender to transmit messages or files even when a receiver is unavailable. If the receiver is temporarily unavailable, the NSP stores the files for 14 calendar days and delivers them as soon as the receiver becomes available again.

File transfer mode is used by TIPS Platform only for outgoing exchanges, there is no business case which foresees its use for communications from the TIPS actor to the TIPS platform.

2.3.3. U2A channel

The U2A interface between TIPS and the NSP is based on the standard HTTPs protocol; therefore HTTPs traffic between the users' workstations and the TIPS platform must be enabled on the network devices on the Actor's side and on the TIPS entry firewall. In this context the NSP has to provide mainly connectivity, CGU and PKI services.

Actor identification and authentication is based on the same digital client certificate used to establish the HTTPs session with the TIPS platform. The certificates are provided by the NSP and stored with the related private keys in a smart-card or USB token which is assigned to the relevant end-users.



target instant

3. User Registration and Compliance check processes

TIPS Actors have to apply for a registration process before starting to use the TIPS services. The registration process includes two sub-processes: the User Registration to TIPS and the NSP Compliance check; they can be carried out in parallel but both of them must be concluded successfully in order to consider the process completed.

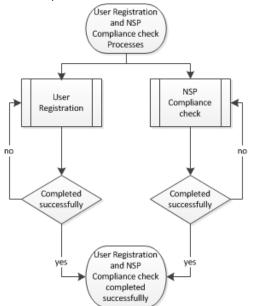


FIGURE 3 – USER REGISTRATION AND COMPLIANCE CHECK PROCESSES

The User Registration process is the set-up of the TIPS <u>actorActor</u> reference data and TIPS account configuration. It also includes the Closed Group of Users (CGU) registration with the NSP (once the latter has passed the compliance check).

The NSP compliance check aims to ensure that the <u>selected NSP</u> selected by the TIPS actor is technically compliant with the TIPS Connectivity requirements. If a TIPS <u>participantParticipant</u> selects an NSP that is already compliant, only the User Registration part will be necessary.

3.1. NSP sponsoring and compliance check

Central Banks and TIPS Participants can sponsor a NSP and then drive it through the compliance check process that is performed by the TIPS operator Operator.

The NSP compliance check process aims to ensure that the Connectivity Solution provided by the NSP chosen by the TIPS Actor fulfils the requirements described in the TIPS Connectivity Requirements.





<u>Given the tight project deadline resulting in a limited duration of the compliance check phase only few</u> NSP can be assessed.

It will not be possible to start any new compliance check in the 6 months following the Go-live.

Some steps of the process will differ according to whether the NSP is sponsored by a Central Bank or by a Participant.

3.1.1. NSP sponsored by a TIPS Participant

TIPS participantParticipants can sponsor one-NSP following the process described hereafter. through their responsible CB. The CB then notifies the TIPS Operator and the NSP. The NSP contacts the TIPS operator to start the compliance check. At the end of the process, if the compliance check is successful, the NSP connectivity solution will be made available to any TIPS Actor.

For this purpose the relevant CB will send an official communication to the requesting TIPS participants and to the ECB to include the NSP to the List of the Compliant TIPS NSPs.

If the sponsored NSP is already compliant, the TIPS actor can proceed directly to the User Registration to TIPS through its responsible CB.

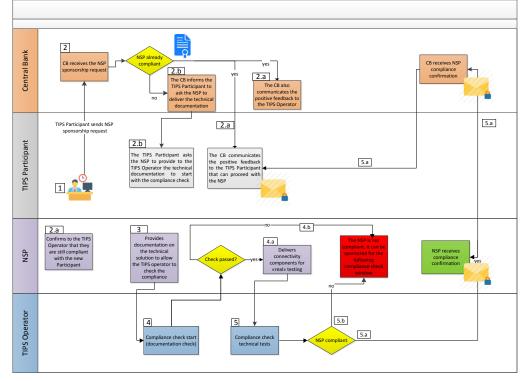


FIGURE 4 – NSP COMPLIANCE CHECK PROCESS FOR A TIPS PARTICIPANT

BUROSYSTÈME

tanget instant

- 1. A TIPS Participant sends a NSP sponsorship request to their its CB using a specific form².
- 2. The CB receives the NSP sponsorship request.
 - a. If the NSP is already compliant, the CB communicates the positive feedback to the TIPS Participant <u>that can proceed with the NSP</u> and to the TIPS Operator. In this case, the NSP has to ensure to the TIPS Operator the scalability of its infrastructure in order to include the new <u>participantParticipant</u> without failing to comply with the performance requirements.
 - b. If the NSP is not already compliant, the CB initiates the compliance check process by askinginforms the TIPS Participant to ask the NSP to provide to the TIPS Operator the necessary technical documentation to allow-initiate the the TIPS operator to check the compliance check process.

3.<u>1.</u>The Compliance check starts.

<u>3.</u> The NSP delivers the documentation regarding their technical solution to the TIPS operator<u>Operator</u>.

-The Compliance check starts.

- 4.
- a. If the documentation check is successful, the NSP delivers the connectivity components needed for the second part of the compliance check which is based on an integration testing phase with a basic setup.
- b. If the documentation check is not successful, the process is finished. The NSP may join the following-compliance check window after the Go Live.
- 5. Once the NSP has delivered the infrastructure, the TIPS Operator executes the compliance check testing.
 - a. If the compliance check is completed successfully the NSP is classified ertified as TIPS compliant and the <u>TIPS Operator informs accordingly the</u> relevant CB and the ECB in order to include the NSP to the List of the Compliant TIPS NSPs. The relevant <u>CB</u> communicates the positive feedback to the TIPS Participant and to the ECB in order to include the NSP to the List of the Compliant TIPS NSPs.
 - b. If the compliance check is completed unsuccessfully, the process is finished. The NSP may join the compliance check window after the Go Livejoin the following compliance check window.

² Form to be provided

BANCA D'ITALIA	BANCO DE ESPAÑA Eurosistema
BANQUE DE FRANCE	DEUTSCHE
BUROFYSTÊME	BUNDESBANK

tanget instant

3.1.2. NSP sponsored by a Central Bank

The NSP registration process is slightly different if it is requested by a Central Bank. The steps to be performed are highlighted in the following graph.

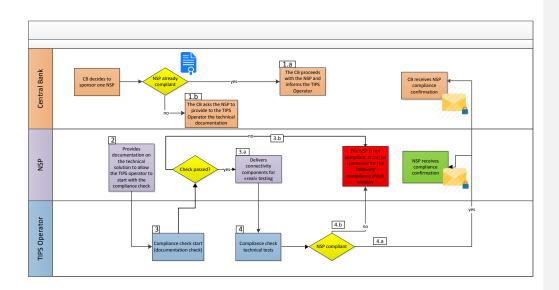


FIGURE 5 - NSP COMPLIANCE CHECK PROCESS FOR A CENTRAL BANK

1. CB decides to sponsor one NSP

- c. If the CB chooses an already compliant NSP, the process is finished and the CB can proceed with the NSP and informs the TIPS Operator. In this case, the NSP has to ensure to the TIPS Operator the scalability of its infrastructure in order to include the new Participant without failing to comply with the performance requirements.
- a. The NSP has to ensure the scalability of the infrastructure in order to include the new participant without failing to comply with the performance requirements.
- b.a. If the NSP is not already compliant, the CB initiates the compliance check process by asking the NSP to provide the necessary technical documentation to allow the TIPS operator Operator to check the compliance.

2.1. The Compliance check starts.

 The NSP delivers the documentation regarding their technical solution to the TIPS operatorOperator.

——The Compliance check starts.

3.



- a. If the documentation check is successful, the NSP delivers the connectivity components needed for the second part of the compliance check which is based on an integration testing phase with a basic setup.
- b. If the documentation check is not successful, the process is finished. The NSP may join the following compliance check window <u>after the Go Live</u>.
- 4. Once the NSP has delivered the infrastructure, the TIPS Operator performs the compliance check testing.
 - a. If the compliance check is completed successfully the NSP is classified ertified as TIPS compliant and the <u>TIPS Operator informs accordingly the CB and communicates the positive feedback to the ECB in order to include the NSP in the List of Compliant TIPS NSPs.</u>
 - b. If the compliance check is completed unsuccessfully, the process is finished. The NSP may join the following compliance check window<u>after the Go Live</u>.

3.1.3. NSP change process

TIPS actorParticipants can change the NSP currently used to access the TIPS services; in this case two sub-processes shall be followed:

- Current NSP discontinuance dismissal process
- New NSP registration process

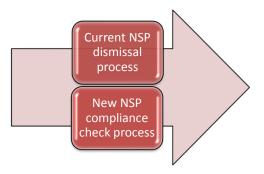


FIGURE 6 - NSP CHANGE PROCESS

The NSP dismissal process for a TIPS actorParticipant is the following:



target instant

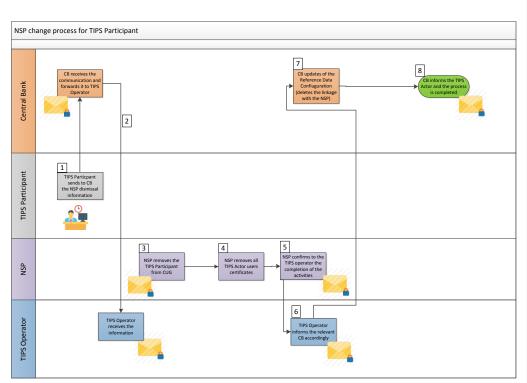


FIGURE 7 - NSP DISMISSAL FOR A TIPS PARTICIPANT PARTICIPANT

- 1. The TIPS <u>aParticipant</u>etor sends a communication to the CB <u>requesting informing about</u> the dismissal of the currently used NSP
- 2. The CB forwards the email-communication to the NSP the TIPS Operator
- 3. The NSP removes the TIPS Actor Participant from the CGU
- 3.4. The NSP removes all TIPS Participant users certificates
- 4.5. The NSP sends an email to the CB in order to confirms to the TIPS Operator the completion of the activities
- 6. The TIPS Operator informs the relevant CB accordingly
- 7. The CB updates the Reference Data in TIPS
- 5.8. CB informs the TIPS Participant and the process is completed

The NSP dismissal process for a CB is the following:

BANCA D'ITALIA BANCO DE ESPAÑA Eurosistema BANQUE DE FRANCE

DEUTSCHE BUNDESBANK TARGET Instant Payment Settlement Connectivity Guide

target instant

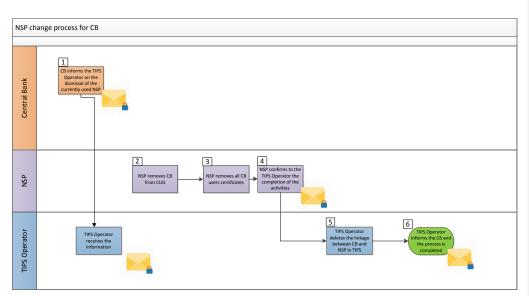


FIGURE 8 - NSP DISMISSAL FOR A CB

- 1. The CB sends the dismissal request to the NSP informs the TIPS Operator about the dismissal of the NSP
- 2. The NSP checks the validity of the signature and removes the CB from the CGU
- 2.3. The NSP removes all CB users certificates
- 3.4. The NSP sends a <u>communication n email</u> to the <u>CB to confirmTIPS Operator</u> <u>about</u> the completion of the activities
- 4.---The CB sends a request to the TIPS Operator in order to update the Reference Data
- 5. The TIPS Operator proceeds with the update of the Reference Data in TIPS
- 5.6. TIPS Operator informs the CB and the process is completed

6.—

The new NSP registration process is the same as the one described in 3.1.1.



target instant

3.2. User Registration process

3.2.1. TIPS Reference Data setup

The TIPS service is able to deal with different access rights.

These actorActors are Central Banks, Participants, Reachable Parties, Instructing Parties (which can act on behalf of Participants and Reachable Parties), RTGS Systems and the TIPS Operator.

Central Banks maintain all the reference data related to entities belonging to their national community and for which they are responsible for (e.g. the setup and maintenance of a Participant and their accounts).

Reachable Parties and Instructing Parties are considered to be reference data of the responsible Participant. Central Banks can act as Participants and own accounts which can be used for their instant payment business.

Participants are entities which are identified by BICs and which own TIPS accounts and CMBs linked to their accounts. They are responsible for the configuration of CMBs linked to their accounts.

Reachable Parties are entities which are identified by BICs but do not own any account and have to rely on a Participant to allow them to use an account or a CMB. Reachable Parties can interact with TIPS directly and if they take on the role of an Instructing Party they can also send messages, e.g. payment transactions. However, the responsibility for all the actions done by Reachable Parties lies with the Participants owning the TIPS accounts or CMBs used in the transaction.

Instructing Parties are entities which are acting on behalf of Participants or Reachable Parties and communicating with TIPS directly. Participants and Reachable Parties can act as Instructing Parties and impersonate them. Participants are able to restrict the capabilities of Instructing Parties which act on behalf of the Participant or a Reachable Party. The responsibility for all the actions done by Instructing Parties lies with the Participant.

According to the above definitions the registration process is under the responsibility of the Central Banks which are in charge of the <u>participantParticipants</u> reference data set-up. The overall registration process is described below:

BANCA DITALIA BANCODE ESPAÑA Eurosistera BANCUE DE FRANCE EUROSTICHE

TARGET Instant Payment Settlement Connectivity Guide

target instant

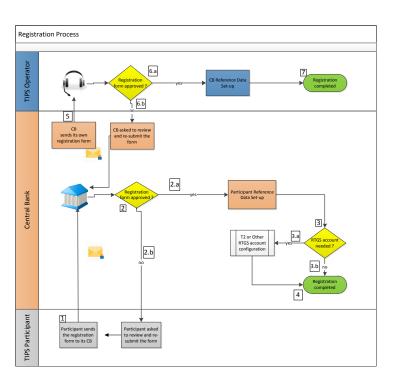


FIGURE 9 REGISTRATION PROCESS

Participants registration

- 1. Participants send the registration form to their CB, also on behalf of their reachable and instructing parties.
- 2. The CB validates the signature and checks the completeness and correctness of the form.
 - a. On the basis of the results of the check, the<u>If</u> the form is approved, the <u>CB</u> can <u>CB</u> proceeds with the capturing of the reference data. approve the form and continue the process or ask the TIPS participant to review and resubmit it.
 - a.<u>b. If the form is not approved the form and continue the proces, the CBs or asks the</u> <u>TIPS participant</u> to review and resubmit it.
- 2.—The CB checks if the requestor is compliant with the TIPS requirements (same as TARGET2). If the requirements are not met the process is temporarily suspended or definitively stopped. It is up to the CB to make this decision.
- 3. If the TIPS requirements are met the CB completes the capturing of the reference data and access rights set up. If an RTGS account setup (if needed) has to be configured as well, the CB will be in charge of all the related checks and activities according to the current TARGET2 or other RTGS certification process (out of scope of this document).

BANCA D'ITALIA UNIVERSITATA BANCUEDE FRANCE EXEMPTIONE BANCIA D'ITALIA EUROSISTEMA

TARGET Instant Payment Settlement Connectivity Guide

tanget instant

a. If an RTGS account has to be configured as well, the CB will be in charge of all the related checks and activities according to the current TARGET2 or other RTGS certification process (out of scope of this document).

a.b. If an RTGS account is not needed the process is completed.

4. Registration completed.

As described above, Central Banks can also act as a ParticipantCentral Banks registration

-In this case the TIPS operator <u>Operator</u> will be responsible for setting-up their reference data:

3.5. The CBs send the registration form to the TIPS Operator.

- <u>6.</u> The TIPS Operator validates the signature and checks the completeness and correctness of the form.
 - a. On the basis of the results of the check<u>If the form is correct</u>, the TIPS Operator can approve the form and continueproceeds with Reference Data setup. the process
 - a.b.-If the form is not correct, the TIPS Operator asks the CB to review and resubmit the form. or ask the CBs to review and resubmit it.
- <u>7. Registration completed</u>If the form is approved, the TIPS operator completes the reference data and access rights set up.



target instant

3.2.2. CGU subscription

The NSP shall allow the creation and removal of logically segregated groups of TIPS Actors—or end users. In particular, the NSP shall create and manage groups of TIPS Actors or end users for both the Pproduction environment and the test-Test & tTraining environment, one group for each environment.

The subscription to a group of users, and any subsequent modification to such subscription, shall be arranged through an electronic workflow on the Internet. All the electronic forms shall be authorized by the relevant Central Bank and the TIPS Operator.

The activation date for the subscriptions shall be set at the latest within two weeks after the form's approval by the TIPS Operator; the new subscription shall be scheduled and activated ensuring the availability of the service (e.g. adopting the "rolling update" approach). Upon request from the TIPS Operator, the NSP shall withdraw from the CGU a TIPS Actor or an end user within one hour.

3.2.2.1. CGU subscription for TIPS Actors (excluding CBs)

The CGU subscription includes a two steps approval workflow as described in the figure below-:



target instant

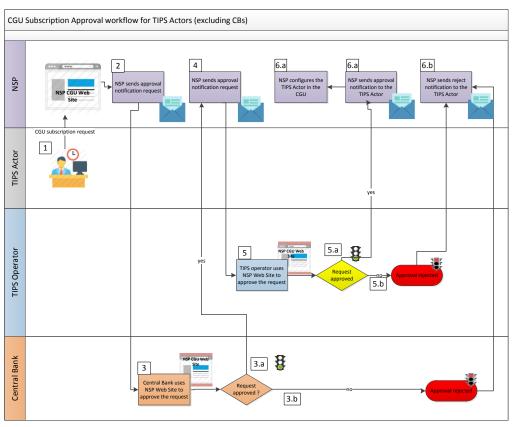


FIGURE 10 - CGU SUBSCRIPTION WORKFLOW FOR TIPS ACTORS (EXCLUDING CBS)

- 1. The TIPS Actor submits the subscription request through the NSP website.
- 2. The NSP verifies the correctness of the request and sends the approval notification request to the CB.
- 3. The CB checks the subscription request in the NSP website.
 - a. The request is approved
 - b. The request is rejected
- <u>4. In case the subscription request is approved by the CB, the NSP sends the approval notification request to the TIPS Operator.</u>
- 5. The TIPS Operator checks the subscription request in the NSP website
 - a. The request is approved
 - b. The request is rejected
- 6. The NSP sends the Approval or Reject notification
 - a. The request is approved. The NSP configures the TIPS Actor in the CGU.

BANCA D'ITALIA	BANCO DE ESPAÑA Eurosistema
BANQUE DE FRANCE	DEUTSCHE
BUROSYSTÈME	BUNDESBANK

tanget instant

b. The request is rejected

In case of modification, the TIPS Actor undergoes the change process as defined by the NSP, who receives the request and performs the standard validation against the information provided.

If the validation is successful, the NSP evaluates if the order contains a change of the CGU.

If there is a change of the CGU, the same approval flow is foreseen:

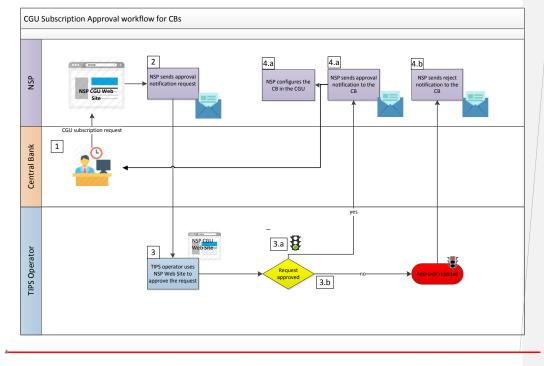
Dual approval is requested for orders submitted by TIPS Actor:

- The first approval is done by the responsible CB;
- The second approval is done by the TIPS Operator.

For all other types of changes (e.g. the technical parameters), no external approval is required and the technical implementation can be executed by the NSP autonomously.

3.2.2.1. CGU subscription for CBs

The CGU subscription consists of a single approval workflow as described in the figure below:



Field Code Changed

FIGURE 11 - CGU SUBSCRIPTION WORKFLOW FOR CBS

- 1. The CB submits the subscription request through the NSP website.
- 2. The NSP verifies the correctness of the request and sends the approval notification request to the TIPS Operator.

BANQUE DE FRANCE

DEUTSCHE BUNDESBANK TARGET Instant Payment Settlement Connectivity Guide



3. The TIPS Operator checks the subscription request in the NSP website.

a. The request is approved

b. The request is rejected

4. The NSP sends the Approval or Reject notification

a. The request is approved. The NSP configures the CB in the CGU.

b. The request is rejected

In case of modification, the CB undergoes the change process as defined by the NSP, who receives the request and performs the standard validation against the information provided.

If the validation is successful, the NSP evaluates if the order contains a change of the CGU.

If there is a change of the CGU, the same approval flow is foreseen:

In case of modification, the TIPS actor undergoes the change process as defined by the NSP, who receives the request and performs the standard validation against the information provided.

If the validation is successful, the NSP evaluates if the order contains a change of the CGU.

If there is a change of the CGU, the following approval flow is foreseen:

• Dual approval is requested for orders submitted by TIPS Actor:

- The first approval is done by the responsible CB;
- The second approval is done by the TIPS Operator.
- Single approval is requested for orders submitted by CB:
 - The approval is done by the TIPS Operator.

For all other types of changes (e.g. the technical parameters), no external approval is required and the technical implementation can be executed by the NSP autonomously.

3.2.3. Request for Digital Certificates to the NSP PKI

The NSP PKI provides digital certificates of the following kind:

- for the U2A channel: certificates on a smart-card or USB token;
- for the A2A channel: certificates on HSM for live traffic.

The procedure to procure the certificates is described in the NSPs User documentation.

BANCA D'ITALIA BANCO DE ESPAÑA BANQUE DE FRA DEUTSCHE BUNDESBANK

tanget instant

4. NSP documentation

The NSP shall provide all the necessary documentation regarding the access to A2A/U2A services so that the TIPS actorActors can connect to TIPS, including details on:

- TIPS relevant URLs (GUI, Trouble Management System and so on)
- TIPS GUI Operability Requirements needed hardware/software configuration to access TIPS GUI
- Access to the A2A services addressing rules for Message/File exchange
- <u>PKI certificates procurement</u>

5. Troubleshooting and support

For technical problems regarding the NSP connectivity, depending on the nature of the issue, the first level of support can be provided either by the NSP of choice or by the TIPS Service Desk. In case of doubt, the TIPS Service Desk should be contacted.

In case of need, the NSP's support and the TIPS Service Desk can cooperate by means of a joint teleconference with the TIPS actorActor.



target instant

6. Appendix

6.1. References

TIPS User Requirements (final, v1.0 – 21/06/2017)

TIPS Connectivity – Technical Requirements (draft v1.0 – 21/04/2017)

TIPS Compliance Check



TARGET Instant Payment Settlement Connectivity Guide

target instant

6.2. Naming conventions and acronyms

	Acronym	Description
	A2A	Application to Application
	ACH	Automated Clearing House
	СВ	Central Bank
	Credit Memorandum Balance - CMB	A balance limit linked to a TIPS Account representing un upper cumulative limit to payments that can be settled by a specific client. Any number of CMBs can be defined on each TIPS account, allowing TIPS participantParticipants to manage their clients' limits.
	ESMIG	Euro <u>systempean</u> Single Market Infrastructure Gateway.
	Instant Payment	A type of payment that can be executed 24 hours a day, any day of the year, and resulting in the immediate or close-to-immediate interbank clearing of the transaction and crediting of the payee's account with the confirmation to the payer within seconds of payment initiation. This is irrespective of the underlying payment instrument used and of the underlying arrangements for clearing and settlement that makes this possible.
	Instant Payment Order	An order or message requesting the transfer of funds from a debtor to a creditor by means of an instant payment.
1	Liquidity Transfer	Message requesting a transfer of liquidity between a TIPS account and the relevant RTGS account, or between two TIPS accounts belonging to the same legal entity.
	NRO	Non Repudiation -of Origin
	NSP	Network Service Provider
	PSP	Payment Service Provider
	SCT-Inst	An instant payments scheme based on SEPA Credit Transfer proposed by the European Payments Council and approved following a public consultation concluded in November 2016.
	SEPA	Single Euro Payments Area
	Single Shared Platform - SSP<u>TIPS</u> <u>PlatformCRDM</u>	<u>Single Shared Platform – Common Reference Data Management. A</u> <u>component of the An-</u> integrated central technical infrastructure operated by Banca d'Italia and Deutsche Bundesbank that provides the TARGET2 and TARGET2-Securities services.
	TARGET Instant Payments Settlement -TIPS	An instant payments settlement solution based on the SCTinst scheme, as described in this paper.
	TARGET2	The real-time gross settlement system for the euro. TARGET2 settles payments in euro in central bank money and functions on a single IT platform, to which all payment orders are submitted for processing. This means that all payments are received in the same technical format.
	TIPS	See TARGET Instant Payments Settlement
	TIPS Account	A cash account opened in TIPS for the settlement of instant payments. Each TIPS account belongs to a single TIPS participantParticipant.
	TIPS Operator	The central operator of TIPS, i.e. the TIPS Platform operator, carrying out day-to-day operations and Service Desk support.

BANCA D'ITALIA BANCODE ESPAÑA IUROSISTEMA Eurosistema

BANQUE DE FRANCE BUROSYSTÈME TARGET Instant Payment Settlement Connectivity Guide

target instant

Acronym	Description
TIPS Order	An order that is processed by TIPS in its input stream, i.e. in strict sequential order. The order can be an instant payment, a liquidity transfer, any command that changes TIPS internal status immediately and must be replicated in all redundant nodes (such as the block of an account), a command that has to be executed in the proper sequence point (such as the snapshot taken reacting to the TARGET2 end of day procedure).
TIPS Participant	An actorActor who subscribed for the services provided by TIPS. Participants are the only entities that can open accounts in TIPS. They must be eligible to have an account in TARGET2. TIPS accounts in euro shall legally be opened in the TARGET2 component of the responsible Central Bank.
TIPS Platform	A central technical infrastructure operated by Banca d'Italia that provides the TIPS service.
U2A	User to Application

6.3. Index of Figures

	FIGURE 1 – TOWER OF BABEL CONNECTIVITY MODEL	
	FIGURE 2 – TIPS OVERALL DIAGRAM AND TYPES OF NETWORKS	5
	FIGURE 3 – USER REGISTRATION AND COMPLIANCE CHECK PROCESSES	7
	FIGURE 4 – NSP COMPLIANCE CHECK PROCESS FOR A TIPS PARTICIPANT	
	FIGURE 5 – NSP COMPLIANCE CHECK PROCESS FOR A CENTRAL BANK	10
	FIGURE 6 – NSP CHANGE PROCESS	11
	FIGURE 7 – NSP DISMISSAL FOR A TIPS PARTICIPANT	
	FIGURE 8 – NSP DISMISSAL FOR A CB	13
	FIGURE 9 REGISTRATION PROCESS	
1	FIGURE 10 – CGU SUBSCRIPTION WORKFLOW FOR TIPS ACTORS (EXCLUDING CBS)	<u>18</u> 17
	FIGURE 11 – CGU SUBSCRIPTION WORKFLOW FOR CBS	19